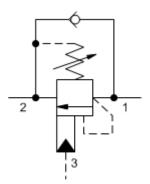
2:1 pilot ratio, restrictive counterbalance valve

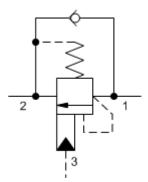
CAPACITY: 5 gpm / CAVITY: T-11A



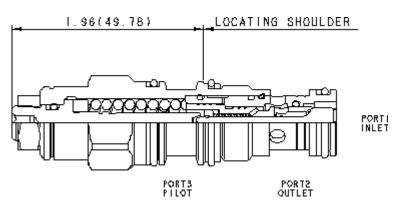
sunhydraulics.com/model/CBBY



3-Port Non-vented



3-Port Non-vented, Fixed Setting



Counterbalance valves with pilot assist are meant to control an overrunning load. The check valve allows free flow from the directional valve (port 2) to the load (port 1) while a direct-acting, pilot-assisted relief valve controls flow from port 1 to port 2. Pilot assist at port 3 lowers the effective setting of the relief valve at a rate determined by the pilot ratio. Other names for this valve include motion control valve and over-center valve.

TECHNICAL DATA NOTE: DATA MAY VARY BY CONFIGURATION. SEE CONFIGURATION SECTION.

Pilot Ratio	2:1
Maximum Recommended Load Pressure at Maximum Setting	3075 psi
Maximum Setting	4000 psi
Adjustment - No. of CCW Turns from Min. to Max. Setting	3.75
Factory Pressure Settings Established at	2 in³/min.
Maximum Valve Leakage at Reseat	5 drops/min.
Reseat	>85% of setting
Locknut Hex Size	9/16 in.
Locknut Torque	80 - 90 lbf in.
Seal kit - Cartridge	Buna: 990-011-007
Seal kit - Cartridge	Polyurethane: 990-011-002
Seal kit - Cartridge	Viton: 990-011-006

CONFIGURATION OPTIONS CONTROL

Model Code Example: CBBYLHN

FUNCTIONAL SETTING RANGE

(L)

H) SEAL MATERIAL

(N) MATERIAL/COATING

Standard Screw Adjustment

Н	1000 - 4000 psi w/25 psi Check (70	
	- 280 bar w/ 1,7 bar Check), 3000	
	psi (210 bar) Standard Setting	

- A 1000 4000 psi w/4 psi Check (70 280 bar w/ 0,3 bar Check), 3000 psi (210 bar) Standard Setting
- B 400 1500 psi w/4 psi Check (28 -105 bar w/ 0,3 bar Check), 1000 psi (70 bar) Standard Setting
- 400 1500 psi w/25 psi Check (28 -105 bar w/ 1,7 bar Check), 1000 psi (70 bar) Standard Setting

N	Buna-N		Standard Material/Coating
٧	Viton	/AP	Stainless Steel, Passivated
		/LH	Mild Steel, Zinc-Nickel

©2024 Sun Hydraulics 1 of 1